

September 2015 quarter Consumer Price Index of Tokelau

Embargoed until 30 September 2015

Key facts

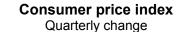
In the September 2015 quarter compared with the June 2015 quarter:

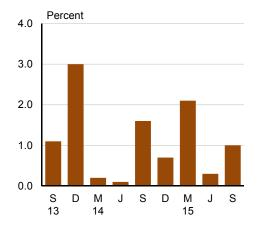
- The consumer price index (CPI) rose by 1.0 percent.
- The main upward contribution came from the Alcoholic beverages and tobacco group (up 3.5 percent), led by a higher price for cigarettes.
- The Food and non-alcoholic beverages group rose by 0.8 percent, reflecting higher prices for lamb or mutton, breakfast cereal, and flour.
- The main downward contribution (1.5 percent) came from the Furnishings, household equipment and routine household maintenance group, led by lower prices for fly spray and washing powder.
- The Miscellaneous goods and services group fell by 1.4 percent.
- The Housing, water, electricity, gas and other fuels group fell by 0.5 percent.
- The Clothing and footwear group, and the Communications group remained unchanged.

From the September 2014 quarter to the September 2015 quarter:

- The CPI increased 4.3 percent.
- This compares with a 4.9 percent increase in the year to the June 2015 quarter.

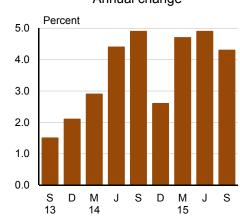
The CPI measures the rate of price change of goods and services purchased by Tokelau households. The Tokelau National Statistics Office (TNSO) collects prices from the co-op and bulk stores on all three atolls, as well as prices from service providers, including transport, energy, and telecommunications.





Source: Tokelau National Statistics Office

Consumer price index
Annual change



Source: Tokelau National Statistics Office

Kele Lui National Statistician

30 September 2015

Website: http://TokelauNSO.tk Email: yahpnz@gmail.com Phone: +685 7294913

Commentary

The following sections provide detailed commentary on the consumer price index of Tokelau:

- CPI rises by 1.0 percent in the September 2015 guarter
- CPI shows 4.3 percent increase for the year to the September 2015 quarter
- Prices for Alcoholic beverages and tobacco group rise 3.5 percent
- Summary of other group movements in the quarterly CPI
- Impact of items that rose and fell in price.

CPI rises by 1.0 percent in the September 2015 quarter

The 1.0 percent CPI rise in the September 2015 quarter follows a rise of 0.3 percent in the June 2015 quarter.

Three of the CPI's eight groups recorded price rises for the September 2015 quarter. Three groups made downward contributions, and two groups showed no movement.

Prices for the Food and non-alcoholic beverages group rose 0.8 percent in the September 2015 guarter. This compares to a 0.9 percent fall in the June 2015 guarter.

The main individual upward contributions to the Food subgroup came from lower prices for:

- lamb or mutton (up 24 percent)
- breakfast cereal (up 23 percent)
- flour (up 17 percent).

Key individual downward contributions to the Food subgroup came from lower prices for:

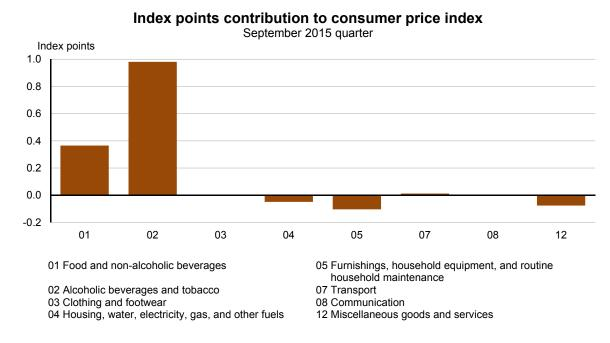
- sugar (down 24 percent)
- fruit drink powder (down 17 percent)
- fruit salad (down 26 percent).

Prices for the Non-alcoholic beverages subgroup decreased 2.8 percent for the quarter, influenced by lower prices for fruit-flavoured drink powder (down 17 percent). Higher instant coffee prices partly offset this fall (up 12 percent).

Consumer price index groups: September 2015 quarter

Group	Index points contribution to CPI	Quarterly change (percent)
Alcoholic beverages and tobacco	0.981	3.5
Food and non-alcoholic beverages	0.365	0.8
Transport	0.012	0.2
Clothing and footwear	-	0.0
Communication	-	0.0
Housing, water, electricity, gas and other fuels	-0.049	-0.5
Miscellaneous goods and services	-0.076	-1.4
Furnishings, household equipment and routine household maintenance	-0.104	-1.5
All-groups CPI	1.129	1.0

Note: Points contribution may not sum to total due to rounding.



Source: Tokelau National Statistics Office

CPI shows 4.3 percent increase in the year to the September 2015 quarter

The CPI increased 4.3 percent in the year to the September 2015 quarter. This compares with a 4.9 percent increase in the year to the June 2015 quarter.

Four of the eight groups in the CPI made upward contributions. By group, the main upward contribution came from Alcoholic beverages and tobacco (up 9.2 percent). Higher prices were also recorded for the groups:

- Food and non-alcoholic beverages (up 6.2 percent)
- Clothing and footwear (up 3.6 percent)
- Transport (up 0.3 percent).

Downward contributions came from the groups:

- Furnishings, household equipment, and routine household maintenance (down 3.6 percent)
- Housing, water, electricity, gas, and other fuels (down 2.7 percent)
- Miscellaneous goods and services (down 0.7 percent).

Prices for the Communication group remained unchanged. This reflects the fact that Tokelau has only one telecommunications provider, whose prices change infrequently.

Individually, the main upward contribution came from higher prices for cigarettes (up 12 percent). Higher prices were also recorded for:

- biscuits and crackers (up 81 percent)
- potatoes (up 53 percent)
- rice (up 17 percent).

The main individual downward contributions during the year came from:

- paint (down 34 percent)
- washing powder (down 13 percent).

Prices for Alcoholic beverages and tobacco group rise 3.5 percent

The Alcoholic beverages and tobacco group rose 3.5 percent in the September 2015 quarter, with higher prices for cigarettes (up 4.5 percent). Beer prices showed no movement but spirits prices dropped 0.8 percent, bringing the alcoholic beverages down 0.5 percent.

Annual prices

For the year to the September 2015 quarter, Alcoholic beverages and tobacco prices rose 9.2 percent. An increase in the price of cigarettes (up 12.4 percent) was a major contributor to the group's overall increase. Prices increased for beer (up 3.3 percent) but dropped for spirits (down 5.1 percent).

The rise in prices for cigarettes contributed 2.557 index points to the overall rise of 4.534 index points for the year to the September 2015 quarter. This indicates how much a change in cigarettes pricing (which is subject to decisions by the taupulega, the village councils) can affect the CPI and hence inflation in Tokelau.

Summary of other group movements in the quarterly CPI

In the September 2015 quarter, prices in the Transport group rose 0.2 percent.

The Furnishings, household equipment, and routine household maintenance group fell 1.5 percent, Influenced by a fall in prices of fly spray (down 8.8 percent).

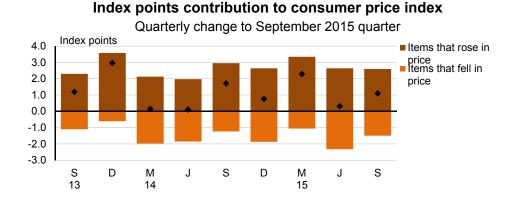
Miscellaneous goods and services group fell 1.4 percent, influenced by a fall in prices of hair conditioner (down 21 percent) and toilet paper (down 4.6 percent).

The Housing, water, electricity, gas, and other fuels group fell 0.5 percent, influenced by a drop in the price of timber (down 5.5 percent).

The Clothing and footwear group and the Communication group remained unchanged.

Impact of items that rose and fell in price

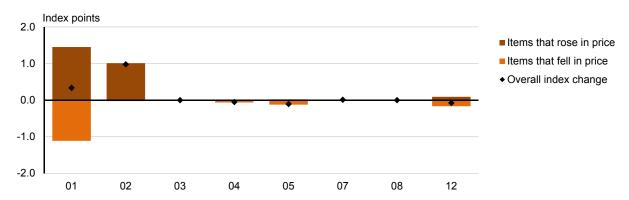
The graph below shows the impact of items that rose and fell in price: their overall impact is small: this led to a 1.0 percent increase in the CPI for the September 2015 quarter.



The graph below shows the impact of items that rose and fell in price by group.

Index points contribution to consumer price index

September 2015 quarter



- 01 Food and non-alcoholic beverages
- 02 Alcoholic beverages and tobacco
- 03 Clothing and footwear
- 04 Housing, water, electricity, gas, and other fuels
- 05 Furnishings, household equipment, and routine household maintenance
- 07 Transport
- 08 Communication
- 12 Miscellaneous goods and services

Source: Tokelau National Statistics Office

Definitions

About the Consumer price index

The Consumer price index (CPI) measures the changing price of a fixed basket of goods and services purchased by households. The selection and relative importance of the goods and services in the CPI basket represents the overall expenditure pattern of households in Tokelau.

The aim of the CPI is to measure price changes of the same sample of products at each outlet over time. When there is a change in the size or quality of any of the goods or services in the basket, an adjustment is made to ensure that the price change shown in the CPI is not affected by the change in size or quality.

The CPI of Tokelau is published quarterly.

A listing of the representative goods and services monitored in the CPI basket, and the sources and methods used to compile various parts of the CPI, are available in the "Technical notes: Consumer Price Index" at http://TokelauNSO.tk.

More definitions

A **price index** measures the change in price between time periods for a given set of goods and services. It summarises a set of prices for a variety of goods and services collected from a number of outlets.

The **index reference** period is the benchmark to which prices in other periods are compared (eg if the index number in a later period is 150, prices have increased by 50 percent since the index reference period). Prices for later periods can also be compared in similar fashion. The Tokelau CPI has as index reference period the June 2012 guarter (=100).

Upward/downward contributions: Items mentioned in this release are often those that made a large contribution to the overall movement in the CPI. An item's contribution is a combination of its weight in the index (its relative importance, based on its share of household spending on goods and services covered by the CPI) and the magnitude of price movement. For example, for two items recording the same percentage rise in price, the item with the larger weight in the CPI will make a larger contribution to the overall movement. This contribution is also referred to as points (or index points) contribution.

Data quality information

Reference period

Prices for the September 2015 quarter were collected between 14 and 19 August 2015. Prices for the June 2015 quarter were collected between 15 and 26 May 2015. Staff working for the nuku administrative centres collected the prices for the June and September 2015 quarters.

Prices for the September 2014 quarter were collected between 15 and 28 August 2014. Collection dates for the reference quarter June 2012 were 21–24 May 2012.

Price influencers

Price changes may be influenced by external events. Factors that affected the September 2015 quarter CPI, and the September 2015 annual CPI include:

- Tokelau uses the New Zealand dollar as its currency; so changes in the strength of the New Zealand dollar over the Samoan tala can change Tokelau's buying power in Samoa. Changes are likely to affect the prices of goods sold in Tokelau.
- From 2013 nearly all goods sold in Tokelau are sourced directly from Samoa, however many
 of these goods are re-exports, originating from various other countries including China,
 Australia, and New Zealand. This has an ongoing impact on price levels by introducing price
 fluctuation between quarters. These fluctuations can be caused both by local demand, and
 by international variables including demand, availability, seasonal effect, and changes in
 exchange rates. Changes in availability or price in Samoa have a strong influence on the
 Tokelau CPI.
- Each nuku (village) sets pricing policy (such as for cigarettes, alcoholic and non-alcoholic drinks) independently, and this can change at any point. Because cigarettes have a relatively large weight in the CPI, any change in price will significantly impact the overall CPI movement.

Liability

All care and diligence has been used in processing, analysing, and extracting data and information in this publication. However, the TNSO gives no warranty it is error-free and will not be liable for any loss or damage suffered by the use directly, or indirectly, of the information in this publication.

Timing

Our information releases are delivered electronically by third parties. Delivery may be delayed by circumstances outside our control. The TNSO does not accept responsibility for any such delay.